

EV220B 6-22 is a direct servo-operated 2/2-way solenoid valve program with connections from

This program is especially for OEM applications demanding a robust solution and moderate flow

Data sheet

Solenoid valves, 2/2-way servo-operated type EV220B 6-22



Features and versions:

- For water, oil, compressed air and similar neutral media
- Flow range from 0.2 19 m³/h
- Differential pressure from 1 30 bar
- Media temperature from -30 100 °C
- Ambient temperature: Up to 80 °C
- Coil enclosure: Up to IP67
- Thread connections: From G¹/₄ G¹
- DN 6 22
- Viscosity: Up to 50 cSt

- Brass version NC and NO
- DZR brass version NC
- FKM and EPDM

1/4" to 1".

rates.

• Also available with NPT thread



Brass valve body, NC



						erential pres max. [bar] /			Media	
Connec- tion	Seal	Orifice	k _v - value	BA / BD	BB/BE	BB/BE	BG	BG	temperature min. to max.	
ISO 228/1	material	size	[m ³ /h]	9 W a.c.	10 W a.c.	18 W d.c.	12 W a.c.	20 W d.c.	[°C]	Code number
G 1/4	EPDM 1)			0.1 – 20	0.1 – 20	0.1 – 10	0.1 – 20	0.1 – 20	-30 - 100	032U1236
G 1/4	FKM ²⁾	6	0.7	0.1 – 20	0.1 – 20	0.1 - 10	0.1 – 20	0.1 – 20	0 - 100	032U1237
	EPDM 1)	0	0.7	0.1 – 20	0.1 – 20	0.1 - 10	0.1 – 20	0.1 – 20	-30100	032U1241
G 3/8	FKM ²⁾			0.1 – 20	0.1 – 20	0.1 – 10	0.1 – 20	0.1 – 20	0 - 100	032U1242
G 3/0	EPDM 1)			0.1 – 20	0.1 – 20	0.1 - 10	0.1 – 20	0.1 – 20	-30 - 100	032U1246
	FKM ²⁾	10	1.5	0.1 – 20	0.1 – 20	0.1 - 10	0.1 – 20	0.1 – 20	0 - 100	032U1247
	EPDM 1)	10	1.5	01. – 20	01. – 20	0.1 - 10	0.1 – 20	0.1 – 20	-30 - 100	032U1251
	FKM ²⁾			0.1 – 20	0.1 – 20	0.1 - 10	0.1 – 20	0.1 – 20	0 - 100	032U1252
G 1/2	EPDM 1)	11.5	2.3	0.1 - 10	0.1 - 10	0.1 – 10	0.1 - 10	0.1 - 10	-30 - 100	032U1279
	EPDM 1)	10	2.5	0.3 - 10	0.3 - 10	-	0.3 – 10	0.3 – 10	-30 - 100	032U1256
	FKM ²⁾	12	2.5	0.3 - 10	0.3 - 10	-	0.3 - 10	0.3 - 10	0 - 100	032U1255
G 3/4	EPDM 1)	18		0.3 - 10	0.3 - 10	-	0.3 – 10	0.3 - 10	-30 - 100	032U1261
G 5/4	FKM ²⁾	18	6.0	0.3 - 10	0.3 - 10	-	0.3 - 10	0.3 - 10	0 - 100	032U1260
G 1	EPDM 1)	22	0.0	0.3 – 10	0.3 – 10	-	0.3 – 10	0.3 – 10	-30 - 100	032U1263
GI	FKM ²⁾			0.3 - 10	0.3 - 10	-	0.3 – 10	0.3 – 10	0 - 100	032U1266

Brass valve body, NO



Connec-				Differential pressure min. to max. [bar] / coil type					Media	
tion ISO	Seal mate-	Ori- fice	k _v - value	BA / BD	BB/BE	BB/BE	BG	BG	temperature min. to max.	
228/1	rial	size	[m ³ /h]	9 W a.c.	10 W a.c.	18 W d.c.	12 W a.c.	20 W d.c.	[°C]	Code number
C 2/0	EPDM ¹⁾	6	0.7						-30 - 100	032U1238
G 3/8	FKM ²⁾	6	0.7			0.1 - 10			0 - 100	032U1239
G 1/2	FKM 2)	10	1.0						0 - 100	032U1249

¹⁾ EPDM is recommended for water.

 $^{\scriptscriptstyle 2)}~$ FKM is suitable for oil and air. For water at max. 60 °C.



Technical data, NC and NO

Туре	EV220B 6	EV220B 10	EV220B 12	EV220B 18	EV220B 22
Time to open [ms] 1)	40	50	60	200	200
Time to close [ms] 1)	250	300	300	500	500

¹⁾ The times are indicative and apply to water. The exact times will depend on the pressure conditions.

Installation	Vertical solenoid system	n is recommended.		
Pressure range	NC: 0.1 – 30 bar NO: 0.1 – 10 bar			
Max.test pressure	EV220B 6 – 10: 50 bar		EV220B 12 - 22: 1	16 bar
	BA:	Up to 40 °C		
Ambient temperature	BD / BE d.c. / BB d.c.:	Up to 50 °C		
	BB / BE a.c. / BG:	Up to 80 °C		
Viscosity	Max. 50 cSt			
Materials	Valve body	Brass		W.no. 2.0402
	Armature:	Stainless steel		W.no. 1.4105/AISI 430FR
	Armature tube:	Stainless steel		W.no. 1.4306/AISI 304L
	Armature stop:	Stainless steel		W.no. 1.4105/AISI 430FR
	Springs:	Stainless steel		W.no. 1.4310/AISI 301
	O-rings:	EPDM or FKM		
	Valve plate:	EPDM or FKM		
	Diaphragm:	EPDM or FKM		



Dezincification resistant brass (DZR) brass valve body NC



Con-				Differential pressure min. to max. [bar] /coil type				. [bar] /coil type		
nection ISO	Seal mate-	Ori- fice	k _v - value	BA	BB	/ BE	E	3G	temperature min. to max.	
228/1	rial	size	[m ³ /h]	9 W a.c.	10 W a.c.	18 W d.c.	12 W a.c.	20 W d.c.	[°C]	Code number
G 1/4		6	0.7	0.1 – 20	0.1 – 20	0.1 – 10	0.1 – 20	0.1 – 20		032U5806
G 3/8	FPDM ¹⁾	6	1.5	0.1 – 20	0.1 – 20	0.1 – 10	0.1 – 20	0.1 – 20	-30 - 100	032U5807
G 3/8	EPDM"	10	1.5	0.1 – 20	0.1 – 20	0.1 – 10	0.1 – 20	0.1 – 20	-30 - 100	032U5809
G 1/2		10	2.5	0.1 – 20	0.1 – 20	0.1 – 10	0.1 – 20	0.1 – 20		032U5810

¹⁾ EPDM is recommended for water .

Technical data NC, Dezincification resistant brass (DZR)

Main type	EV220B 6	EV220B 10	EV22B 12
Time to open [ms] 1)	40	50	60
Time to close [ms] 1)	250	300	300

 $^{\scriptscriptstyle 1)}$ The times are indicative and apply to water. The exact times will depend on the pressure conditions.

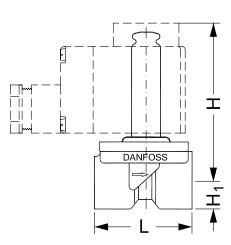
Installation	Vertical solenoid system is re	commended	
Max. test pressure	50 bar	50 bar 16 bar	
Ambient temperature	BA:	Up to 40 °C	
	BD / BE d.c. / BB d.c.:	Up to 50 °C	
	BB / BE a.c. / BG:	Up to 80 °C	
Viscosity	Max. 50 cSt		
	Valve body	Dezincification resistant brass (DZR)	CuZn36 Pb2As/CZ132
	Armature	Stainless Steel	W.no. 1.4105/AISI 430FR
	Armature tube	Stainless Steel	W.no. 1.4306/AISI 304L
	Armature stop	Stainless Steel	W.no. 1.4105/AISI 430FR
Materials	Springs	Stainless Steel	W.no. 1.4310/AISI 301
	Valve seat	Stainless Steel	W.no. 1.4404/AISI 316L
	O-rings	EPDM	
	Valve plate	EPDM	
	Diaphragm	EPDM	

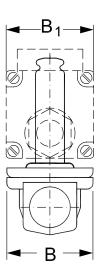


Dimensions and weight: Brass, DZR brass, NC and NO

	Weight gross				B ₁ [mm]			
Туре	valve body without coil [kg]	L [mm]	B [mm]	Coil type BA	Coil type BB/BE	Coil type BG	H [mm]	H, [mm]
EV220B 6B	0.22	45.5	43.5	32	46	68	78	13
EV220B 10B / 11.5B	0.29	51.5	48.0	32	46	68	81	13
EV220B 12B	0.35	58.0	54.0	32	46	68	81	13
EV220B 18B	0.65	90.0	62.0	32	46	68	87	18
EV220B 22B	0.65	90.0	62.0	32	46	68	91	18

Dimensions







Below coils can be used with EV220B 6-22

Coil	Туре	Power consumption	Enclosure	Features
A little and	BA / BD, screw on	9 W a.c. 15 W d.c.	IP00 with spade connector	IP20 with protective cap, IP65 with cable plug
1 June 1	BB, clip on	10 W a.c. 18 W d.c.	IP00 with spade connector	IP20 with protective cap, IP65 with cable plug
	BE, clip on	10 W a.c. 18 W d.c.	IP67	With terminal box
	BF, clip on	10 W a.c. 18 W d.c.	IP67	With 1 m cable
	BG, clip on	12 W a.c. 20 W d.c.	IP67	With terminal box
	BN, clip on	20 W 26 VA	IP67	Hum free With terminal box and 1 m cable
-	BO, screw on	10 W 21 VA	IP67 only including seal kit 018Z0090	For explosion-risk environment zone 1. With terminal box and 5 m cable
	BP, screw on	12 W 10.5 W	IP67 only including seal kit 018Z0090	For explosion-risk environment zone 1. With 3 m cable

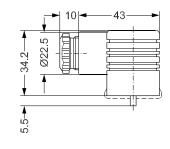
For further information and for ordering, see separate data sheet for coils.

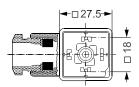


Accessories: Cable plug









Universal electronic multi-timer, type ETM



Application	Voltage	To use with coil:	Ambient tem- perature [°C]	Code number
External adjustable timing from 1 to 45 min seconds drain open. With manual override (cal connection DIN 43650 A / EN 175 301-80	test button). Electri- 24 – 240 V a.c.	BA, BD, BB	-10 – 50	042N0185

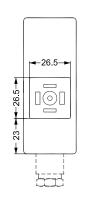
- Outside adjustments
- Light weight and small size
- External adjustable timing from 1 minute to 45 minutes with 1 to 15 seconds drain open
- One solid state timer fits all coil voltages from 24-240 V a.c
- Light diodes for indication
- All in one unit
- Manual override (test button)

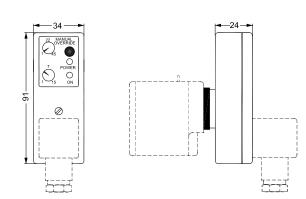
Technical data

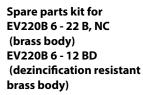


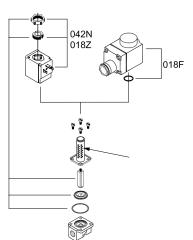
Туре	ET 20 M
Voltage	24 – 240 V a.c/ 50 – 60 Hz.
Power rating	Max. 20 Watt
Enclosure	IP 00, IP 65 with cable plug
Electrical connection	DIN connector (DIN 43650-A)
Ambient operating temperature range	-10°C – 50°C
Function	Start with pulse
Interval timer	1 – 45 min.
"On" timer	1 – 15 Sec.
Weight	0.084 kg

Dimensions









Туре	Seal material	Code number
EV220B 6B	EPDM 1)	032U1062
EV220B 6B	FKM ²⁾	032U1063
EV220B 10B	EPDM 1)	032U1065
EV220B 10B	FKM ²⁾	032U1066
EV220B 12B	EPDM 1)	032U1068
EV220B 12B	FKM ²⁾	032U1067
EV220B18-22	EPDM 1)	032U1070
EV220B18-22	FKM ²⁾	032U1069

¹⁾ EPDM is recommended for water.

 $^{\scriptscriptstyle 2)}~$ FKM is suitable for oil and air. For water at max. 60 °C.

EV220B 6 – 10 spare parts kit comprises: Locking button

Danfoss

Nut for the coil Armature with valve plate and spring Diaphragm O-ring

EV220B 12 – 22 spare parts kit comprises: Locking button Nut for the coil Armature with valve plate and spring Diaphragm

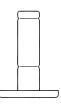
EV220B 6-10B







Assembled NO unit



Туре	Seal material	Code number
EV220B 6B	EPDM 1)	032U0165
EV220B 6B	FKM 2)	032U0166
EV220B 10B	FKM 2)	032U0167

¹⁾ EPDM is recommended for water.

 $^{\scriptscriptstyle 2)}~$ FKM is suitable for oil and air. For water at max. 60 °C.

Spare part kit comprises: NO actuator unit

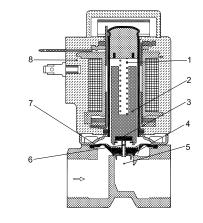
Locking button Nut for coil O-ring



IC.PD.200.C4.02 / 520B5037

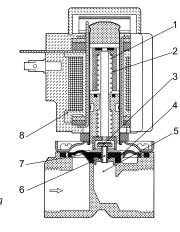


Function, NC



- 1. Armature spring
- 2. Armature
- Valve plate
 Equalising orifice
- Equalising o
 Main orifice
- 6. Pilot orifice
- 7. Diaphragm
- 8. Coil

Function, NO



- 1. Opening spring
- 2. Armature
- Valve plate
 Equalising orifice
- 4. Equalising o 5. Main orifice
- 6. Pilot orifice
- 7. Diaphragm
- 8. Coil

Coil voltage disconnected (closed):

When the supply voltage to the coil (8) is disconnected, the valve plate (3) is pressed down against the pilot orifice (6) by the armature spring (1). The pressure across the diaphragm (7) is built up via the equalising orifice (4). The diaphragm closes the main orifice (5) as soon as the pressure across the diaphragm is equivalent to the inlet pressure. The valve will be closed for as long as the voltage to the coil is disconnected.

Coil voltage connected (open):

When voltage is applied to the coil, the pilot orifice (6) is opened. As the pilot orifice is larger than the equalising orifice (4), the

pressure across the diaphragm (7) drops and therefore it is lifted clear of the main orifice (5). The valve is now open and will be open for as long as the minimum differential pressure across the valve is maintained, and for as long as there is voltage to the coil.

Coil voltage disconnected (open):

When the voltage to the coil (8) is disconnected, the pilot orifice (6) is open. As the pilot orifice is larger than the equalising orifice (4), the pressure across the diaphragm (7) drops and therefore it is lifted clear of the main orifice (5). The valve will be open for as long as the minimum differential pressure across the valve is maintained, and for as long as the voltage to the coil is disconnected

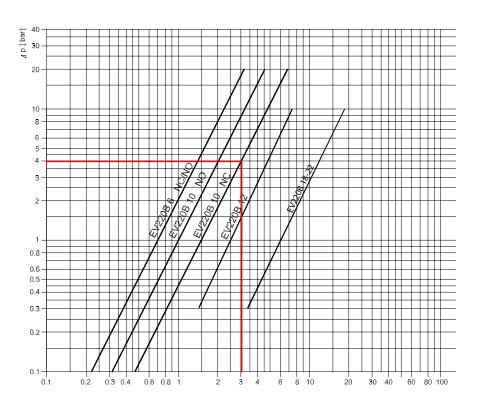
Coil voltage connected (closed):

When voltage is applied to the coil, the valve plate (3) is pressed down against the pilot orifice (6). The pressure across the diaphragm (7) is built up via the equalising orifice (4). The diaphragm closes the main orifice (5) as soon as the pressure across the diaphragm is equivalent to the inlet pressure. The valve will be closed for as long as there is voltage to the coil.



Capacity diagram:

Example, water: EV220B 10 NC, at 4 bar diff. pressure: Approx: 3 m3/h



Danfoss can accept no responsibility for possible errors in catalogues, brochures and other printed material. Danfoss reserves the right to alter its products without notice. This also applies to products already on order provided that such alterations can be made without subsequential changes being necessary in specifications already agreed. All trademarks in this material are property of the respective companies. Danfoss and the Danfoss logotype are trademarks of Danfoss A/S. All rights reserved.